

PROJECT NAME

CATALOG NO.

TYPE

DATE

NOTE

## **LED OUTDOOR SURFACE CANOPY**

**CNP Series** 

Canopy Luminaires

### **DESCRIPTION**

The CNP - LED outdoor surface Canopy is a modern and versatile integrated LED solution that delivers long life and energy savings within a low profile design and provides a safe and visually appealing lighting experience. The rugged housing and dedicated LED design offers advanced thermal management and protection against outdoor and semi-outdoor environments.



The CNP solution is ideal for walkways, parking structures, drivethrus, cold storage, garages, outdoor aisles, and walk in coolers.

#### SPECIFICATION FEATURES

#### Construction

Solid constructed die-cast aluminum housing withstands outdoor environments. Outer surface treated with UV stabilized powder coating to provide resistance to corrosion, rust, weathering, and UV degradation.

#### Electrical

Luminaire utilizes long life, high efficacy LEDs and a highly efficient, reliable LED driver. 120V-277V input voltage for increased versatility. Comes equipped with quick disconnect for compliance with US code.

### Mounting

Luminaire mounting designed for standard J-Box, can be mounted directly or with 3/4" pendant mounting option, innovative quick mount system allows for contractors to work safely and easily in the confined space areas.



#### O-4:--

High impact PC diffuser provide efficient distribution of light.

#### Finish

Outer surface treated with UV stabilized dark bronze powder coating to provide resistance to corrosion, rust, weathering, and UV degradation.

#### Controls

Suitable for use with photocell and High/Low/Off motion sensor to achieve deeper energy-savings and code compliance.

# Certifications / Regulatory

cULus listed. Wet location. All components have safety approvals.

#### Warranty

7-year limited warranty. See complete warranty terms for details.







# **Quick Ship Product**

## ORDERING INFORMATION

Sample Number: CNP-43A/7A

CNP	43A	7A	(Blank)	(Blank)
Series	Lumen Package	CRI and CCT	Input Voltage	Finish Color
CNP - outdoor surface	43A - 43/38/26/14W Adjustable	<b>7</b> - CRI70+	(Blank) - 120V-277V	(Blank) - Dark Bronze
Canopy	60A - 60/52/35/18W Adjustable	<b>A</b> - 5000/4000/3000K		
	83A - 83/73/49/26W Adjustable	Adjustable		

### **Options**

### <u>Controls</u>

PS - Photocell Sensor

SPD - 10KV Surge Protection Device

MMS - Multifunction Motion Sensor (Motion detection/Photocell/Dimming)

### **Emergency Backup**

(Lumen will maintain over the 90-minute

duration)

**EM700** - 700lm **EM1400** - 1400lm

Note: Emergency only available for CNP-60A

and CNP-83A.



## **SUMMARY**

Input Voltage	120V-277V		
Input Power	See energy data for details		
Power Factor	>0.90		
THD (Max.)	<20%		
Efficacy	130 LPW		
Delivered Lumens	See energy data for details		
Cantrola/Dimmina	0-10V		
Controls/ Dimming	0-10V		
CRI	0-10V >70		
_			
CRI	>70		
CRI	>70 3000K/4000K/5000K Selectable		

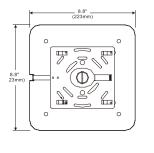
## **ENERGY PERFORMANCE DATA**

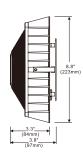
Part No.	Rated Wattage (W)	Delivered Lumens (Im)	Efficacy (Im/W)
CNP-43A/7A	43/38/26/14	5590/4940/3380/1820	130
CNP-60A/7A	60/52/35/18	7800/6760/4550/2340	130
CNP-83A/7A	83/73/49/26	10790/9490/6370/3380	130

# **PHYSICAL PARAMETERS**

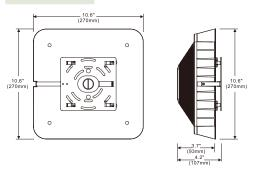
## **DIMENSION**

# CNP-43A

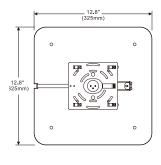


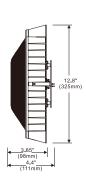


## CNP-60A



## CNP-83A





# Innovative quick mount system (inclued)

